

Olfactory receptor 7C2 rabbit pAb

Cat No.: ES3073

For research use only

Overview

Product Name Olfactory receptor 7C2 rabbit pAb

Host species Rabbit
Applications WB;ELISA

Species Cross-Reactivity Human; Rat; Mouse;

Recommended dilutions Western Blot: 1/500 - 1/2000. ELISA: 1/10000. Not

yet tested in other applications.

Immunogen The antiserum was produced against synthesized

peptide derived from human OR7C2. AA

range:198-247

Specificity Olfactory receptor 7C2 Polyclonal Antibody detects

endogenous levels of Olfactory receptor 7C2

protein.

Formulation Liquid in PBS containing 50% glycerol, 0.5% BSA and

0.02% sodium azide.

Storage Store at -20°C. Avoid repeated freeze-thaw cycles.

Protein Name Olfactory receptor 7C2

Gene Name OR7C2

Cellular localizationCell membrane; Multi-pass membrane protein.PurificationThe antibody was affinity-purified from rabbit antiserum by affinity-chromatography using

epitope-specific immunogen.

Clonality Polyclonal
Concentration 1 mg/ml
Observed band 35kD
Human Gene ID 26658
Human Swiss-Prot Number O60412

Alternative Names OR7C2; OR7C3; Olfactory receptor 7C2; Olfactory

receptor 19-18; OR19-18; Olfactory receptor 7C3;

Olfactory receptor OR19-22

Background olfactory receptor family 7 subfamily C member


2(OR7C2) Homo sapiens Olfactory receptors interact with odorant molecules in the nose, to initiate a neuronal response that triggers the



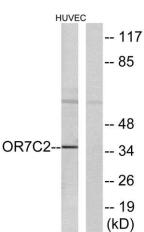


perception of a smell. The olfactory receptor proteins are members of a large family of G-protein-coupled receptors (GPCR) arising from single coding-exon genes. Olfactory receptors share a 7-transmembrane domain structure with many neurotransmitter and hormone receptors and are responsible for the recognition and G protein-mediated transduction of odorant signals. The olfactory receptor gene family is the largest in the genome. The nomenclature assigned to the olfactory receptor genes and proteins for this organism is independent of other organisms. [provided by RefSeq, Jul 2008],

Western Blot analysis of various cells using Olfactory receptor 7C2 Polyclonal Antibody



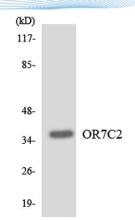
receptor 7C2 Polyclonal Antibody



Western blot analysis of lysates from HUVEC cells, using OR7C2 Antibody. The lane on the right is blocked with the synthesized peptide.







Western blot analysis of the lysates from HeLa cells using $\ensuremath{\mathsf{OR7C2}}$ antibody.

