

BMP-3A rabbit pAb

Cat No.:ES1777

For research use only

Overview

Product Name BMP-3A rabbit pAb

Host species Rabbit
Applications WB;ELISA

Species Cross-Reactivity Human;Rat;Mouse;

Recommended dilutions Western Blot: 1/500 - 1/2000. ELISA: 1/5000. Not

yet tested in other applications.

Immunogen The antiserum was produced against synthesized

peptide derived from human BMP3. AA

range:281-330

Specificity BMP-3A Polyclonal Antibody detects endogenous

levels of BMP-3A protein.

Formulation Liquid in PBS containing 50% glycerol, 0.5% BSA and

0.02% sodium azide.

Storage Store at -20°C. Avoid repeated freeze-thaw cycles.

Protein Name Bone morphogenetic protein 3

Gene Name BMP3 **Cellular localization** Secreted.

Purification The antibody was affinity-purified from rabbit

antiserum by affinity-chromatography using

epitope-specific immunogen.

Clonality Polyclonal
Concentration 1 mg/ml
Observed band 55kD
Human Gene ID 651
Human Swiss-Prot Number P12645

Alternative Names BMP3; BMP3A; Bone morphogenetic protein 3;

BMP-3; Bone morphogenetic protein 3A; BMP-3A;

Osteogenin

Background This gene encodes a secreted ligand of the TGF-beta

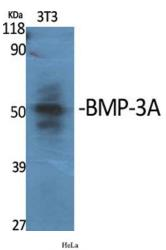
(transforming growth factor-beta) superfamily of proteins. Ligands of this family bind various TGF-beta receptors leading to recruitment and activation of SMAD family transcription factors that




+86-27-59760950 ELKbio@ELKbiotech.com wv



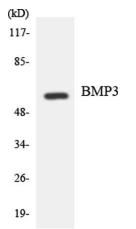
regulate gene expression. The encoded preproprotein is proteolytically processed to generate each subunit of the disulfide-linked homodimer. This protein suppresses osteoblast differentiation, and negatively regulates bone density, by modulating TGF-beta receptor availability to other ligands. [provided by RefSeq, Jul 2016],



Western Blot analysis of various cells using BMP-3A Polyclonal Antibody



Western Blot analysis of HepG2 cells using BMP-3A Polyclonal Antibody



Western blot analysis of the lysates from HeLa cells using BMP3 antibody.



+86-27-59760950

ELKbio@ELKbiotech.com

www.elkbiotech.com